JX 3-210 F10 NT40 🕼



Electric - Qmax 95 m³/h - 1583 l/min (418 USgpm) - Hmax 16 m (52 ft) Code not yet assigned



Suction port Threaded - 3" ISO 228 (BSP) Delivery port Threaded - 3" ISO 228 (BSP) Qmax 95 m³/h - 1583 l/min (418 USgpm) Hmax 16 m (52 ft) Solids handling 40 mm (1,5") Motor power 4 kW - 5,5 HP Motor type **IEC** standard **Cast iron frame** Motor brand CEMP Weight 144 kg (317 lb)

Product Data

Indicative picture of the product

Close-coupled self-priming centrifugal pump with electric motor

Characteristics

The J series self-priming centrifugal pumps are used in applications where a rapid priming capacity is required from demanding suction heights combined with the ability to transfer and manage polluted fluids, dirty and abrasives with suspended large diameter solids. The system is based on an inspectable pump casing which also acts as a water tank allowing a first quick priming without auxiliary systems, simplifying management of the system and reducing the time for maintenance. Within the physically permitted suction height limits, J pumps are a more comfortable and reliable solution than submersible pumps and vertical submersed impeller pumps. JX pumps include a thermocouple for back-sealing quench fluid temperature measurement. The pumping units in accordance with Directive 2014/34 / EU, have the following identification marking:

(E (Ex) II 2/2 G Ex IIB T5...T3 Gb X

Applications

Industry:

clean, dirty, sandy, muddy, neutral, alkaline, acidic liquids; low viscous petroleum products, solvents even if dirty; milk of lime, caustic soda; washing, cooling, recirculation, smoke scrubbing.

Treatment:

pumping polluted corrosive wastewater containing sand, mud or solids in suspension; dosing neutralizing liquids; pumping out settled sludge.

Benefits

1) Rapid self-priming Without foot valve up to a height of 7.5 m (24.5 ft)

2) High resistance To abrasive liquids which are turbid and sandy

3) Semi-open impeller High thickness casting impact resistant

4) Wear plate

Easily replaceable stainless steel wear plate, front to the impeller

5) Easy maintenance

Removable front cover for direct access to the impeller

Naval:

loading and unloading; bilge pumping; washing, firefighting, stripping, sanitary duty and circulation.

Agriculture:

surface irrigation; liquid manure oxygenation; transfer and spraying liquid manure or fertilizers; distribution of liquid animal feed; transfer of wine must; washing.

Varisco S.r.I. has certified its Quality, Environment and Safety Management System in accordance with the requirements of the international standard ISO 9001-14001-45001, recognized by the Lloyd Register.

Data sheet: code not yet assigned © Varisco S.r.l. 2021

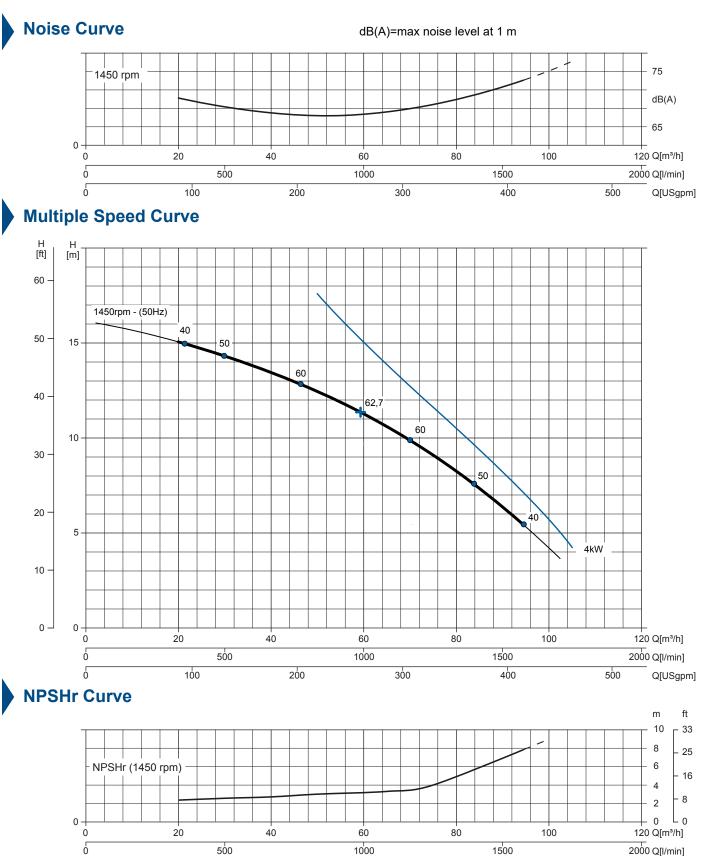
www.varisco.it

JX 3-210 F10 NT40 🖉

PERFORMANCE CURVES



Test according to UNI EN ISO 9906 standard - level 2B Test liquid: clean water, density 1.000 kg/m³ Spherical solids handling: D.40 mm (1,5") Priming time (1,450 rpm): **26s from 1,5 m (5 ft)** Installed power: **4 kW - 5,5 HP (1450 rpm)**



300

400

100

200

Ó

Q[USgpm]

5Ö0

JX 3-210 F10 NT40 🐼



TECHNICAL DATA

Pump

i unp	
Pump model	J3-210
Qmax [1,450 rpm]	95 m³/h - 1583 l/min (418 USgpm)
Hmax [1,450 rpm]	16 m (52 ft)
Suction port	Threaded - 3" ISO 228 (BSP)
Delivery port	Threaded - 3" ISO 228 (BSP)
Impeller type	Semi-open, 3 vanes
Solids handling	40 mm (1,5")
Casing	EN 1561 EN-GJL-200 cast iron
Impeller	ASTM A351 CF3M stainless steel
Wear plate	AISI 316L stainless steel
Non-return valve	Check-valve, FKM
Shaft	SAF 2205 stainless steel
Mechanical seal	Silicon carbide / Silicon carbide
Elastomers	FKM
Lubrification	Liquid
Thermocouple	"J" type - Temperature range from 0° up to 300°C
Oiler	Glass - Capacity 140 cc

Motor

Mains supply (Three-phase)	220 VD/380 VY ± 5%	230 VD/400 VY ± 5%	240 VD/415 VY ± 5%	
Frequency (Nominal speed)		50 Hz ± 2% / 1,450 rpm		
Absorbed current	8,28 A (Y)	7,66 A (Y)	7,73 A (Y)	
Starting Current Is/In	7.6	8.3	8.8	
Efficiency (100%)	88,4% (IE3)	88,7% (IE3)	88,8% (IE3)	
Model		CEMP		
Standards		IEC 60034-1		
Construction		Cast iron, TEFC		
Mounting arrangement	IM 2001 B35			
No. poles	4			
Rated power	4 kW - 5,5 HP			
Degree of protection	Ex-db IIB T4 Gb / IP55			
Markings		CE		
Insulation class/Temperature		F/80°K		
Duty type		Continuous - S1		
Temperature sensors		PTC, available as option		
Temperature sensors		PTC, available as option		

Arrangement

Model	Close-coupled N
Dimensions	341 x 830 x 490 mm (13 x 32 x 19")
Coating	Polyurethane enamel, average thickness of 100 μm
Color	RAL 5010 blue (standard)
Features	Close-coupled with rigid coupling "N"
Height connection	0,3 m (12")

Optionals

Flanged ports DN80 PN16 EN1092-1 Type B	
Flanged ports 3" ANSI B16.1 Class 125 R.F.	

Weight

Net weight

144 kg (317 lb)

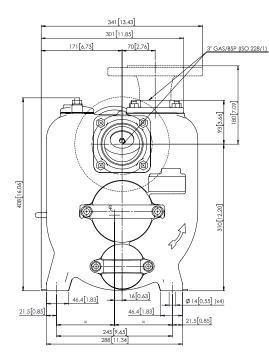
cod. 10042791 cod. 10042827

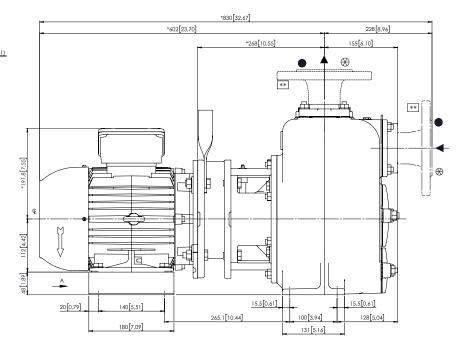
JX 3-210 F10 NT40 🐼

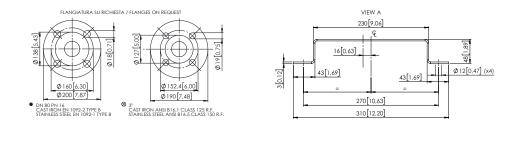


DIMENSIONS

mm [in]







PACKAGING DIMENSIONS

Dimensions

JX 3-210 F10 NT40 (L x W x H mm) Gross weight (pump + packing)

